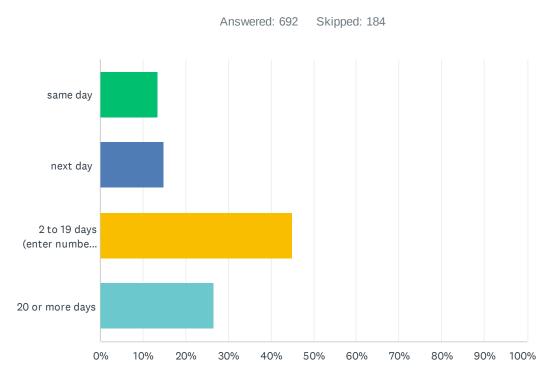


Q1 What location did you receive services from?

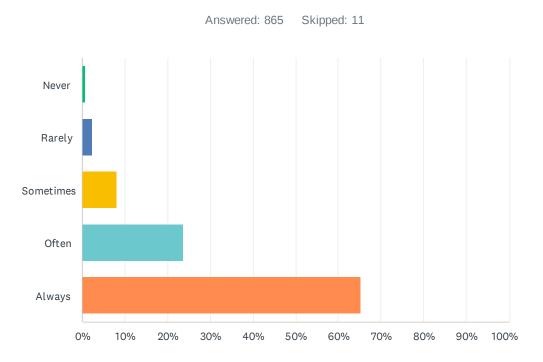
| ANSWER CHOICES | RESPONSES | |
|----------------|-----------|-----|
| Thunder Bay | 90.54% | 785 |
| Longlac | 4.84% | 42 |
| Armstrong | 0.35% | 3 |
| Kakabeka Falls | 4.27% | 37 |
| TOTAL | | 867 |

Q2 The last time you were sick, how many days did it take from when you first tried to see a doctor or nurse practitioner to when you actually SAW them or someone else in their office?



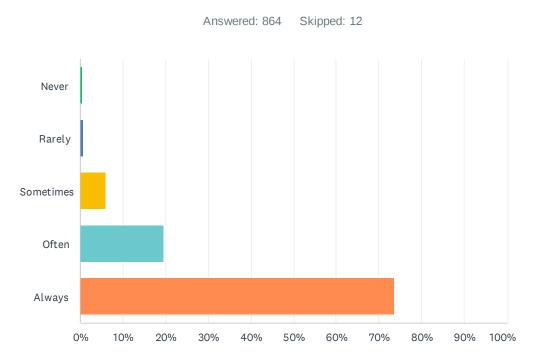
| ANSWER CHOICES | RESPONSES | |
|---|-----------|-----|
| same day | 13.44% | 93 |
| next day | 14.88% | 103 |
| 2 to 19 days (enter number of days in comments) | 44.94% | 311 |
| 20 or more days | 26.73% | 185 |
| TOTAL | | 692 |

Q3 The staff are easy to talk to, explain things and encourage me to ask questions.



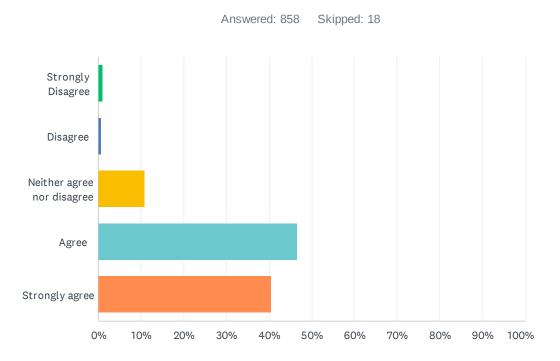
| ANSWER CHOICES | RESPONSES | |
|----------------|-----------|-----|
| Never | 0.58% | 5 |
| Rarely | 2.31% | 20 |
| Sometimes | 8.21% | 71 |
| Often | 23.58% | 204 |
| Always | 65.32% | 565 |
| TOTAL | | 865 |

Q4 How often are you involved (to the extent that you want to be) in decisions related to your care?



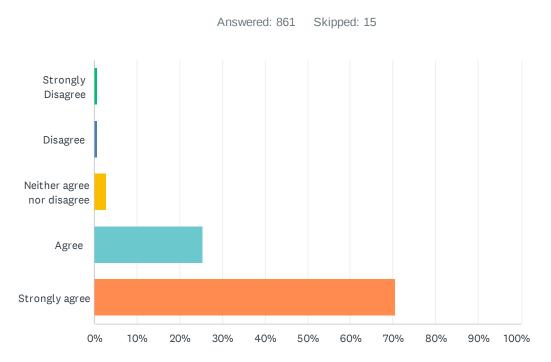
| ANSWER CHOICES | RESPONSES | |
|----------------|-----------|-----|
| Never | 0.35% | 3 |
| Rarely | 0.69% | 6 |
| Sometimes | 5.90% | 51 |
| Often | 19.56% | 169 |
| Always | 73.50% | 635 |
| TOTAL | | 864 |

Q5 I have made some changes to improve my health as suggested to me by my health care provider.



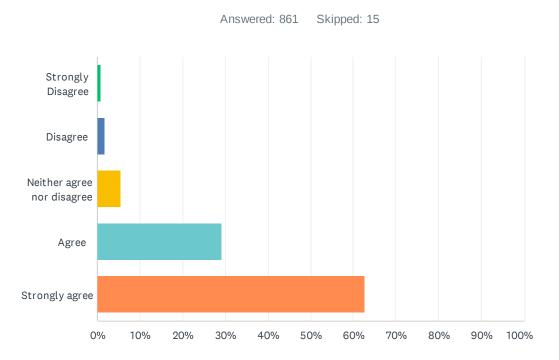
| ANSWER CHOICES | RESPONSES | |
|----------------------------|-----------|----|
| Strongly Disagree | 1.17% | 10 |
| Disagree | 0.70% | 6 |
| Neither agree nor disagree | 10.96% | 94 |
| Agree | 46.74% 40 | 01 |
| Strongly agree | 40.44% 34 | 47 |
| TOTAL | 8 | 58 |

Q6 I am treated with dignity and respect when I attend appointments or programs.



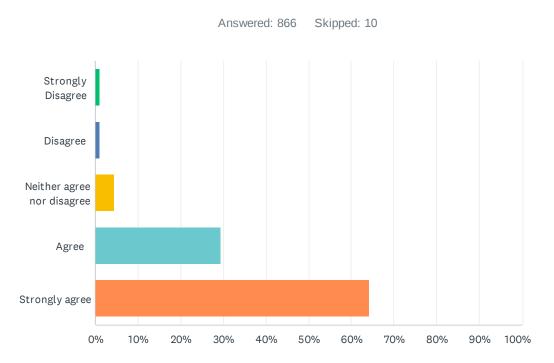
| ANSWER CHOICES | RESPONSES |
|----------------------------|------------|
| Strongly Disagree | 0.70% 6 |
| Disagree | 0.70% 6 |
| Neither agree nor disagree | 2.79% 24 |
| Agree | 25.32% 218 |
| Strongly agree | 70.50% 607 |
| TOTAL | 861 |

Q7 I am satisfied with the services/programs I have received from the NorWest Community Health Centres.



| ANSWER CHOICES | RESPONSES | |
|----------------------------|------------|---|
| Strongly Disagree | 0.93% | 8 |
| Disagree | 1.63% 14 | 4 |
| Neither agree nor disagree | 5.57% 48 | 8 |
| Agree | 29.27% 252 | 2 |
| Strongly agree | 62.60% 539 | 9 |
| TOTAL | 86 | 1 |

Q8 I feel comfortable and welcome at the NorWest Community Health Centres.



| ANSWER CHOICES | RESPONSES |
|----------------------------|------------|
| Strongly Disagree | 1.15% 10 |
| Disagree | 1.04% 9 |
| Neither agree nor disagree | 4.39% 38 |
| Agree | 29.33% 254 |
| Strongly agree | 64.09% 555 |
| TOTAL | 866 |

NorWest Client Experience Survey 2022-23

Q9 Do you have any comments for us?

Answered: 466 Skipped: 410